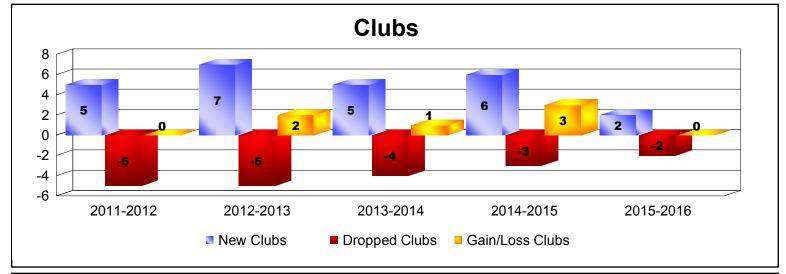
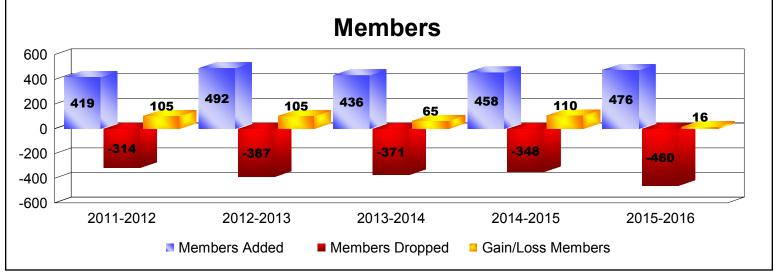
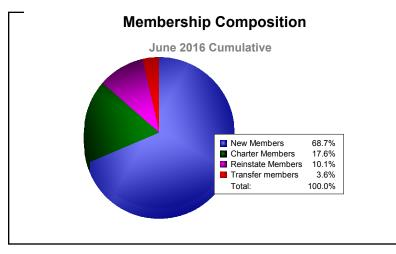
District 306 A2

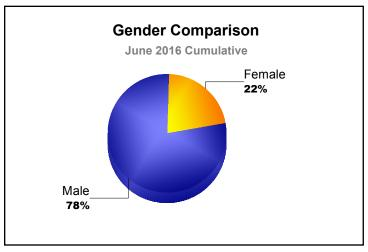
As of June 2016 Cumulative

Year	New Clubs	Dropped Clubs	Gain/ Loss Clubs	New Members	Charter Members	Reinstate Members	Transfer Members	Total Member Added	Total Members Dropped	Gain/ Loss Members
2011-2012	5	-5	0	273	105	27	14	419	-314	105
2012-2013	7	-5	2	270	192	23	7	492	-387	105
2013-2014	5	-4	1	283	120	21	12	436	-371	65
2014-2015	6	-3	3	212	175	60	11	458	-348	110
2015-2016	2	-2	0	327	84	48	17	476	-460	16
Average	5	-4	1	273	135	36	12	456	-376	80









MBR0065 Page 1 of 1 9/15/2016 10:44:14AM